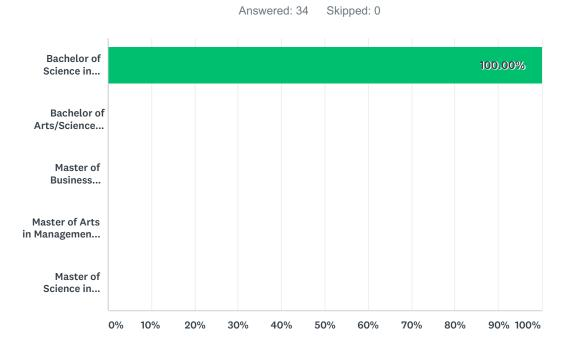


Q1 What campus do you primarily attend?

ANSWER CHOICES	RESPONSES	
Burbank	8.82%	3
Los Angeles / Torrance	20.59%	7
Rancho Cucamonga	14.71%	5
Redlands	8.82%	3
Riverside	8.82%	3
San Diego	14.71%	5
South Coast Metro / Orange County	8.82%	3
Temecula	14.71%	5
Other site/employer:	0.00%	0
TOTAL		34
# OTHER SITE/EMPLOYER:	DATE	

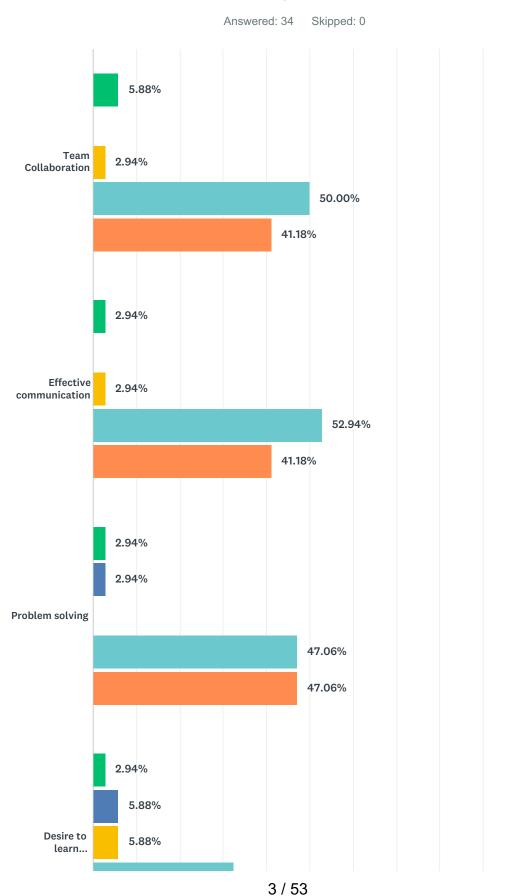
There are no responses.

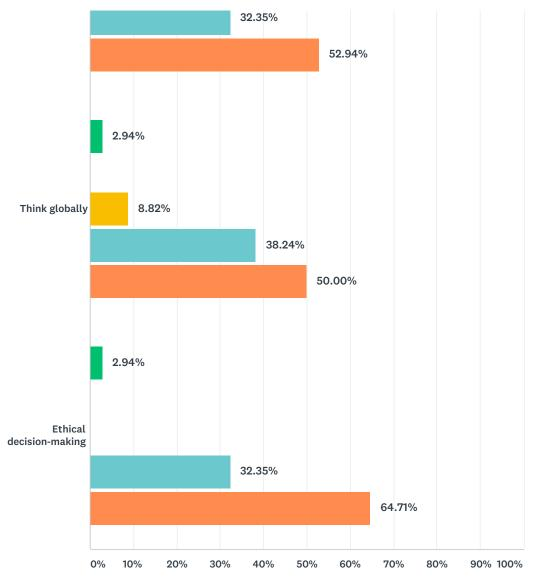


Q2 What degree program did you pursue?

ANSWER CHOICES	RESPONSES	
Bachelor of Science in Business (BSB)	100.00%	34
Bachelor of Arts/Science in Management (BSM/BAM)	0.00%	0
Master of Business Administration (MBA)	0.00%	0
Master of Arts in Management (MAM)	0.00%	0
Master of Science in Information Technology (MSIT)	0.00%	0
TOTAL		34

Q9 My skills have improved in the following areas as a result of my degree



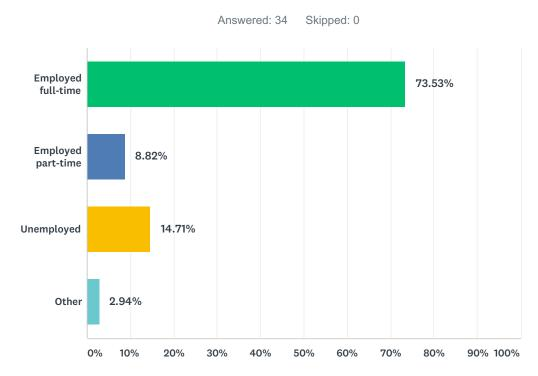


Strongly Disagree 📕 Disagree 🦰 Neutral 📕 Agree 📕 Strongly Agree

	STRONGLY DISAGREE (1)	DISAGREE (2)	NEUTRAL (3)	AGREE (4)	STRONGLY AGREE (5)	TOTAL
Team Collaboration	5.88% 2	0.00% 0	2.94% 1	50.00% 17	41.18% 14	34
Effective communication	2.94% 1	0.00% 0	2.94% 1	52.94% 18	41.18% 14	34
Problem solving	2.94% 1	2.94% 1	0.00%	47.06% 16	47.06% 16	34
Desire to learn continuously	2.94% 1	5.88% 2	5.88% 2	32.35% 11	52.94% 18	34
Think globally	2.94% 1	0.00% 0	8.82% 3	38.24% 13	50.00% 17	34
Ethical decision-making	2.94% 1	0.00% 0	0.00% 0	32.35% 11	64.71% 22	34

BASIC STATISTICS						
	MINIMUM	MAXIMUM	MEDIAN	MEAN	STANDARD DEVIATION	
Team Collaboration						
	1.00	5.00	4.00	4.21		0.96
Effective communication						
	1.00	5.00	4.00	4.29		0.79
Problem solving						
	1.00	5.00	4.00	4.32		0.87
Desire to learn continuously						
	1.00	5.00	5.00	4.26		1.01
Think globally						
	1.00	5.00	4.50	4.32		0.87
Ethical decision-making						
-	1.00	5.00	5.00	4.56		0.77

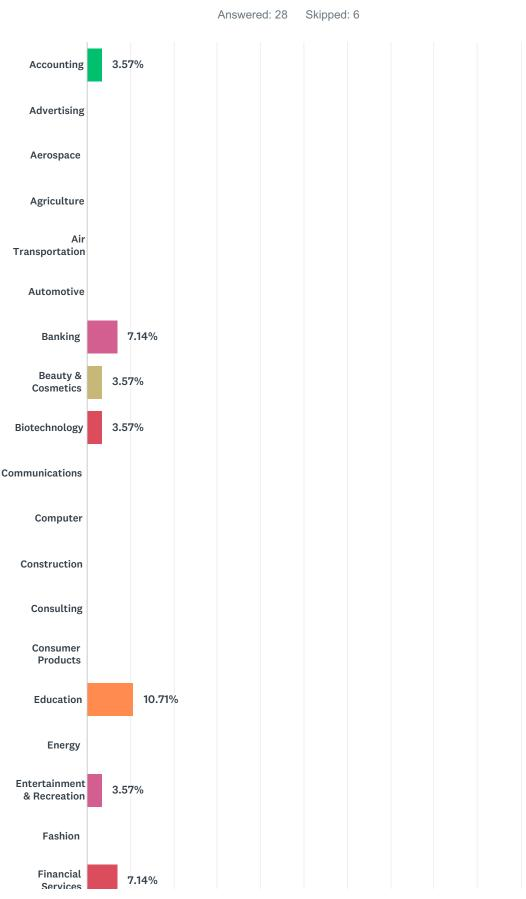
Q10 Which one of the following best describes your primary employment status at this time (please check only one box)

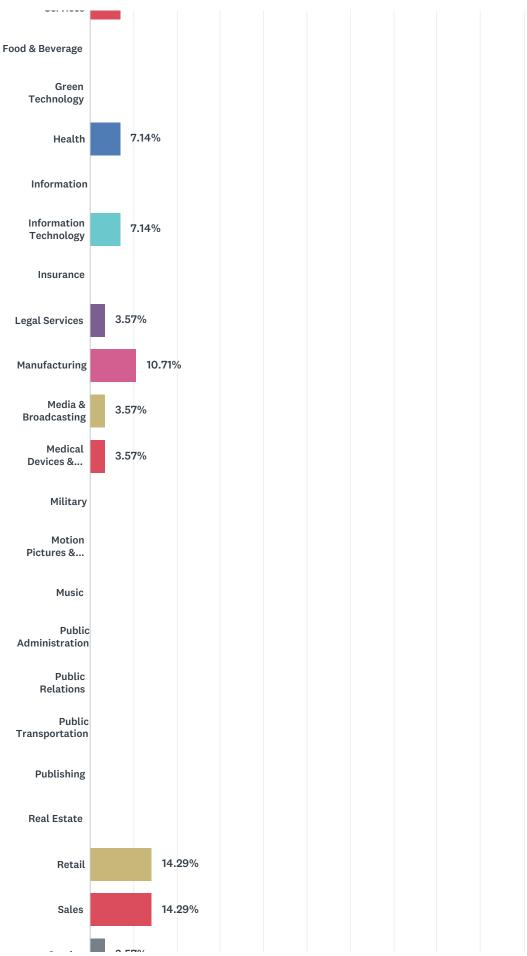


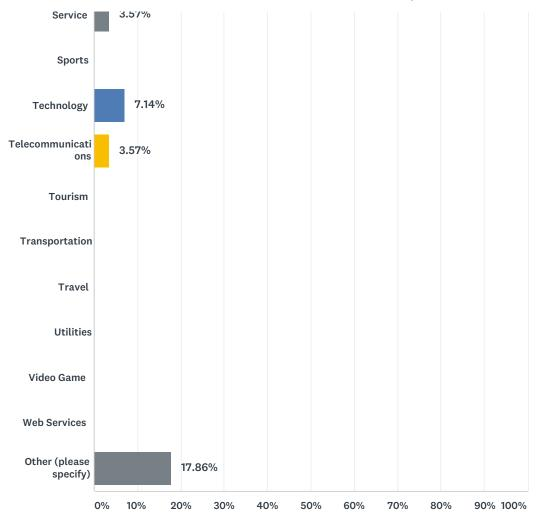
ANSWER CHOICES	RESPONSES	
Employed full-time	73.53%	25
Employed part-time	8.82%	3
Unemployed	14.71%	5
Other	2.94%	1
TOTAL		34

#	IF YOU SELECTED OTHER, PLEASE SPECIFY	DATE
1	Self-Employed	4/17/2018 12:56 PM

Q11 Which industry are you currently employed in (check all that apply)?





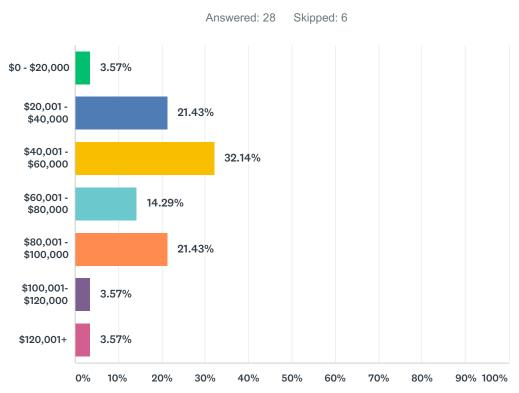


ANSWER CHOICES	RESPONSES	
Accounting	3.57%	1
Advertising	0.00%	0
Aerospace	0.00%	0
Agriculture	0.00%	0
Air Transportation	0.00%	0
Automotive	0.00%	0
Banking	7.14%	2
Beauty & Cosmetics	3.57%	1
Biotechnology	3.57%	1
Communications	0.00%	0
Computer	0.00%	0
Construction	0.00%	0
Consulting	0.00%	0
Consumer Products	0.00%	0

Education	10.71%	3
Energy	0.00%	0
Entertainment & Recreation	3.57%	1
Fashion	0.00%	0
Financial Services	7.14%	2
Food & Beverage	0.00%	0
Green Technology	0.00%	0
Health	7.14%	2
Information	0.00%	0
Information Technology	7.14%	2
Insurance	0.00%	0
Legal Services	3.57%	1
Manufacturing	10.71%	3
Media & Broadcasting	3.57%	1
Medical Devices & Supplies	3.57%	1
Military	0.00%	0
Motion Pictures & Video	0.00%	0
Music	0.00%	0
Public Administration	0.00%	0
Public Relations	0.00%	0
Public Transportation	0.00%	0
Publishing	0.00%	0
Real Estate	0.00%	0
Retail	14.29%	4
Sales	14.29%	4
Service	3.57%	1
Sports	0.00%	0
Technology	7.14%	2
Telecommunications	3.57%	1
Tourism	0.00%	0
Transportation	0.00%	0
Travel	0.00%	0
Utilities	0.00%	0
Video Game	0.00%	0

Web Services	0.00%	0
Other (please specify)	17.86%	5
Total Respondents: 28		

#	OTHER (PLEASE SPECIFY)	DATE
1	Logistics / trucking and transportation	4/23/2018 8:42 AM
2	Petrochemical	4/18/2018 12:28 PM
3	Marketing	4/18/2018 10:13 AM
4	Facilities Management	4/9/2018 10:09 AM
5	Veterinary Customer Service	4/9/2018 9:23 AM



Q12 What is your current ann	nual salary range?
------------------------------	--------------------

ANSWER CHOICES	RESPONSES	
\$0 - \$20,000	3.57%	1
\$20,001 - \$40,000	21.43%	6
\$40,001 - \$60,000	32.14%	9
\$60,001 - \$80,000	14.29%	4
\$80,001 - \$100,000	21.43%	6
\$100,001- \$120,000	3.57%	1
\$120,001+	3.57%	1
TOTAL		28

Q13 What is the name of your current employer?

Answered: 28 Skipped: 6

#	RESPONSES	DATE
1	Driven Brands, Inc.	4/24/2018 6:04 AM
2	Mario Yco M.D.	4/24/2018 5:50 AM
3	Sephora	4/23/2018 2:38 PM
4	West Coast Corporation	4/23/2018 11:00 AM
5	UPS	4/23/2018 8:42 AM
6	USIM	4/23/2018 6:43 AM
7	Orexigen	4/23/2018 6:36 AM
8	Solar turbines	4/23/2018 6:15 AM
9	El Camino College	4/23/2018 5:17 AM
10	Oceanside USD	4/23/2018 5:11 AM
11	T-Mobile	4/19/2018 2:54 PM
12	TWE	4/18/2018 1:08 PM
13	Techcorr	4/18/2018 12:28 PM
14	Accu	4/18/2018 11:24 AM
15	Superior Court of California County of Riverside	4/18/2018 11:05 AM
16	CJUSD	4/18/2018 10:46 AM
17	Forever 21	4/18/2018 10:15 AM
18	Firefighters First Credit Union	4/18/2018 10:13 AM
19	JazzKat Entertainment, LLC	4/17/2018 12:58 PM
20	Department of Defense	4/16/2018 12:35 PM
21	Los Angeles Community College District	4/16/2018 8:09 AM
22	Cos Bar	4/16/2018 7:59 AM
23	Epon America, Inc.	4/16/2018 7:17 AM
24	ABM	4/15/2018 4:37 PM
25	First Republic Bank	4/10/2018 3:03 PM
26	Oracle Corporation	4/9/2018 10:09 AM
27	VCA Califrnia Veterinary Specialists	4/9/2018 9:23 AM
28	Abbott Vascular	4/9/2018 6:43 AM

Q14 What is your current title?

Answered: 28 Skipped: 6

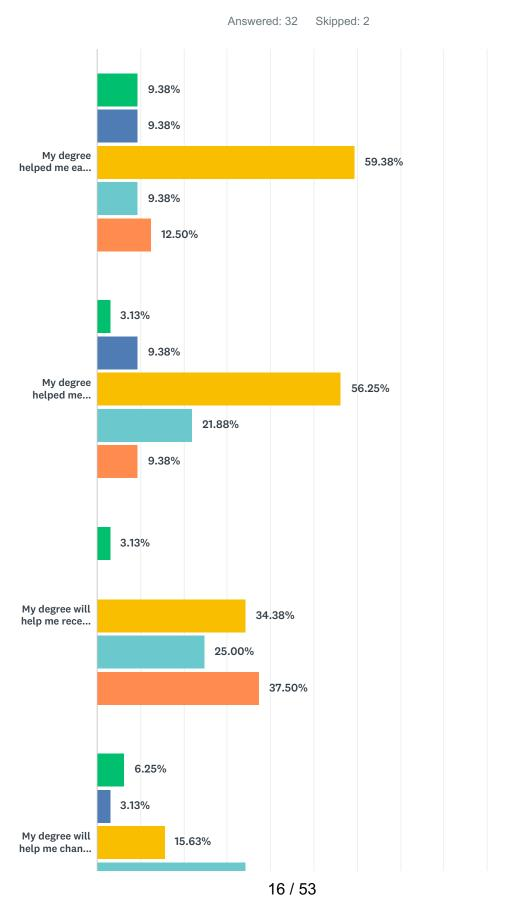
#	RESPONSES	DATE
1	National Account Manager	4/24/2018 6:04 AM
2	Marketing Assistant	4/24/2018 5:50 AM
3	Recovery Consultant	4/23/2018 2:38 PM
4	Inside sales	4/23/2018 11:00 AM
5	Safety Supervisor	4/23/2018 8:42 AM
6	AP / AR Coordinator	4/23/2018 6:43 AM
7	Manager, Payroll	4/23/2018 6:36 AM
8	Supply Chain Logistics 6 Sigma Black Belt	4/23/2018 6:15 AM
9	Lead Accounting Technician	4/23/2018 5:17 AM
10	School/Community Advisor	4/23/2018 5:11 AM
11	Senior Mobile Expert	4/19/2018 2:54 PM
12	Merchandise Manager	4/18/2018 1:08 PM
13	Customer Representative	4/18/2018 12:28 PM
14	Sr Bookkeeper	4/18/2018 11:24 AM
15	Court Services Assistant III	4/18/2018 11:05 AM
16	Workability I Technician	4/18/2018 10:46 AM
17	Stock Manager	4/18/2018 10:15 AM
18	Data Analyst	4/18/2018 10:13 AM
19	Founder/CEO	4/17/2018 12:58 PM
20	Supply Specialist/IT	4/16/2018 12:35 PM
21	Senior Office Assistant	4/16/2018 8:09 AM
22	Director	4/16/2018 7:59 AM
23	Administrative Assistant	4/16/2018 7:17 AM
24	Sr. Talent Acquisition Specialist	4/15/2018 4:37 PM
25	Private Banker	4/10/2018 3:03 PM
26	Senior Site Manager	4/9/2018 10:09 AM
27	Internal Medicine Coordinator	4/9/2018 9:23 AM
28	Business Analyst	4/9/2018 6:43 AM

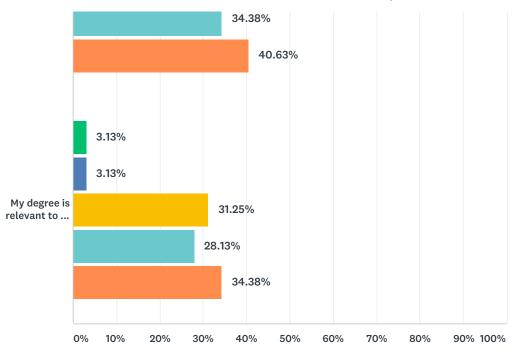
Q15 What is your employer's current email address?

Answered: 17 Skipped: 17

#	RESPONSES	DATE
1	laura.myers@drivenbrands.com	4/24/2018 6:04 AM
2	Info@facesurgery.com	4/24/2018 5:50 AM
3	Sephora.missionviejo@sephora.com	4/23/2018 2:38 PM
4	Seenar@outlook.com	4/23/2018 11:00 AM
5	Lmillender@elcamino.edu	4/23/2018 5:17 AM
6	Travis.quon@t-mobile.com	4/19/2018 2:54 PM
7	Alexflores2010@gmail.com	4/18/2018 10:15 AM
8	algray@jazzcatprod.com	4/17/2018 12:58 PM
9	derek.deason@navy.mil	4/16/2018 12:35 PM
10	do-hr-staff@email.laccd.edu	4/16/2018 8:09 AM
11	esalmosen@yahoo.com	4/16/2018 7:59 AM
12	rebecca_apiz-sacks@ea.epson.com	4/16/2018 7:17 AM
13	Tanya.odom@abm.com	4/15/2018 4:37 PM
14	thhall@firstrepublic.com	4/10/2018 3:03 PM
15	oracle_hr_services@custhelp.com	4/9/2018 10:09 AM
16	sarah.roethlisberger@vca.com	4/9/2018 9:23 AM
17	salazar81506@yahoo.com	4/9/2018 6:43 AM

Q16 Please indicate your extent of agreement with the following statements





Strongly Disagree Disagree

Neutral

Agree

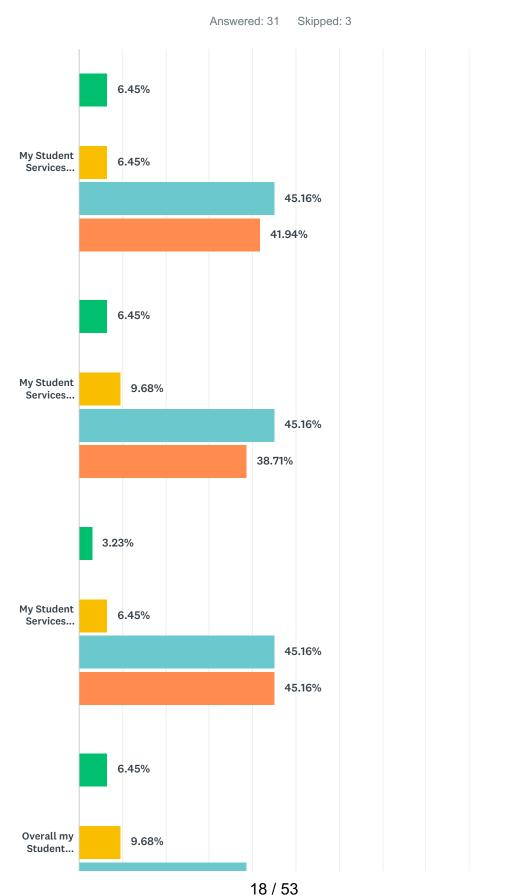
Strongly Agree

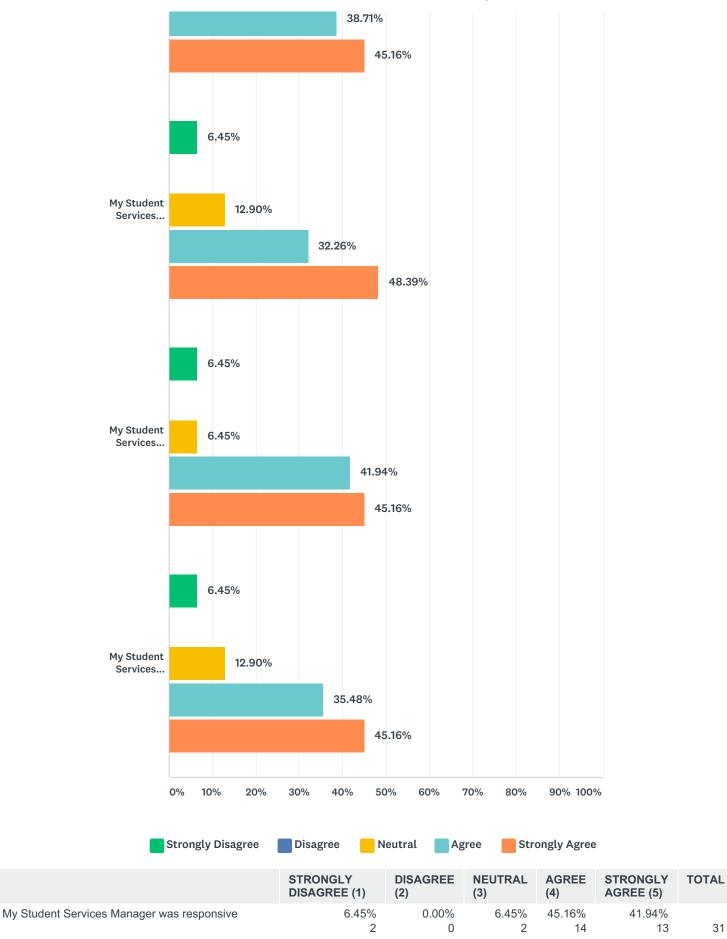
	STRONGLY DISAGREE (1)	DISAGREE (2)	NEUTRAL (3)	AGREE (4)	STRONGLY AGREE (5)	TOTAL
My degree helped me earn a promotion	9.38%	9.38%	59.38%	9.38%	12.50%	
	3	3	19	3	4	32
My degree helped me change jobs	3.13%	9.38%	56.25%	21.88%	9.38%	
	1	3	18	7	3	32
My degree will help me receive a promotion	3.13%	0.00%	34.38%	25.00%	37.50%	
within the next 5 years	1	0	11	8	12	32
My degree will help me change jobs within the	6.25%	3.13%	15.63%	34.38%	40.63%	
next 5 years	2	1	5	11	13	32
My degree is relevant to my current job	3.13%	3.13%	31.25%	28.13%	34.38%	
	1	1	10	9	11	32

BASIC STATISTICS

	MINIMUM	MAXIMUM	MEDIAN	MEAN	STANDARD DEVIATION	
My degree helped me earn a promotion	1.00	5.00	3.00	3.06		1.03
Mu dagraa balaad ma abanga jaba	1.00	5.00	5.00	3.00		1.05
My degree helped me change jobs	1.00	5.00	3.00	3.25		0.87
My degree will help me receive a promotion within the next 5	1.00	5.00	4.00	3.94		1.00
years	1.00	5.00	4.00	5.94		1.00
My degree will help me change jobs within the next 5 years	1.00	5.00	4.00	4.00		1.12
My degree is relevant to my current job	1.00	5.00	4.00	3.88		1.02

Q17 Please indicate your extent of agreement with the following statements





My Student Services Manager provided effective	6.45%	0.00%	9.68%	45.16%	38.71%	
academic advising	2	0	3	14	12	31
My Student Services Manager maintained a	3.23%	0.00%	6.45%	45.16%	45.16%	
professional relationship	1	0	2	14	14	31
Overall my Student Services Manager was	6.45%	0.00%	9.68%	38.71%	45.16%	
supportive of me during the program	2	0	3	12	14	31
My Student Services Manager provided me	6.45%	0.00%	12.90%	32.26%	48.39%	
with personalized advising	2	0	4	10	15	31
My Student Services Manager was knowledgeable	6.45%	0.00%	6.45%	41.94%	45.16%	
and available to answer my questions	2	0	2	13	14	31
My Student Services Manager was instrumental in	6.45%	0.00%	12.90%	35.48%	45.16%	
helping me complete my degree	2	0	4	11	14	31

BASIC STATISTICS

	MINIMUM	MAXIMUM	MEDIAN	MEAN	STANDARD DEVIATION
My Student Services Manager was responsive	1.00	5.00	4.00	4.16	1.02
My Student Services Manager provided effective academic advising	1.00	5.00	4.00	4.10	1.03
My Student Services Manager maintained a professional relationship	1.00	5.00	4.00	4.29	0.85
Overall my Student Services Manager was supportive of me during the program	1.00	5.00	4.00	4.16	1.05
My Student Services Manager provided me with personalized advising	1.00	5.00	4.00	4.16	1.08
My Student Services Manager was knowledgeable and available to answer my questions	1.00	5.00	4.00	4.19	1.03
My Student Services Manager was instrumental in helping me complete my degree	1.00	5.00	4.00	4.13	1.07

Q18 Please tell us one or two things the School of Business could do to enhance our academic advising services.

Answered: 18 Skipped: 16

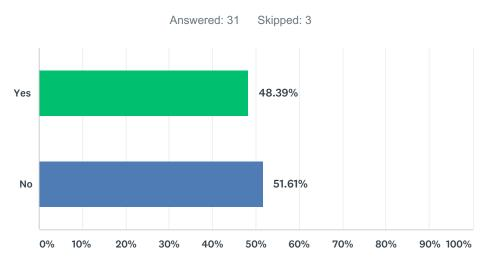
#	RESPONSES	DATE
1	None	4/25/2018 10:23 PM
2	No improvements needed	4/24/2018 6:08 AM
3	More guidance at the beginning of the program to ensure students are aware of which classes they must register themselves for.	4/24/2018 5:52 AM
4	Need more mentorship program to help start a new career	4/23/2018 3:41 PM
5	Nothing I was happy with it	4/23/2018 11:03 AM
6	Hire more advisors. I had two advisors during my time, and were not available sometimes, due to their assisting many other students. My advisor currently helped me a great deal. The one previous was not as good.	4/23/2018 7:43 AM
7	Add more Student Service Managers. It seems like the only way of communicating is email and with the amount of question students have, they are not always available.	4/23/2018 5:22 AM
8	I believe more marketing needs to be done to let working individuals know that this program exist.	4/23/2018 5:21 AM
9	H1 or H2 academic review for Satellite students	4/18/2018 1:12 PM
10	Offer a better options when a prof. Isnt meeting his/her teaching requirements. le: class change with no damage to students transcripts	4/18/2018 11:28 AM
11	Student Services should monitor the students academic profile more often and provide feedback and guidance at least on a quarterly basis to ensure all students are on track.	4/18/2018 10:37 AM
12	More onsite availability	4/18/2018 10:15 AM
13	Contact student on a bi-monthly basis	4/17/2018 1:02 PM
14	N/A	4/15/2018 4:38 PM
15	Have an academic advisor at each location to make it easier on the advisor and the student.	4/10/2018 9:52 PM
16	Better communication and care towards students	4/10/2018 3:04 PM
17	Autumn was wonderful, very supportive and very helpful.	4/9/2018 10:11 AM
18	At the end of my program, my SSM was changed, which was needed.	4/9/2018 10:07 AM

Q19 What was the most beneficial aspect of your academic advising experience?

Answered: 21 Skipped: 13

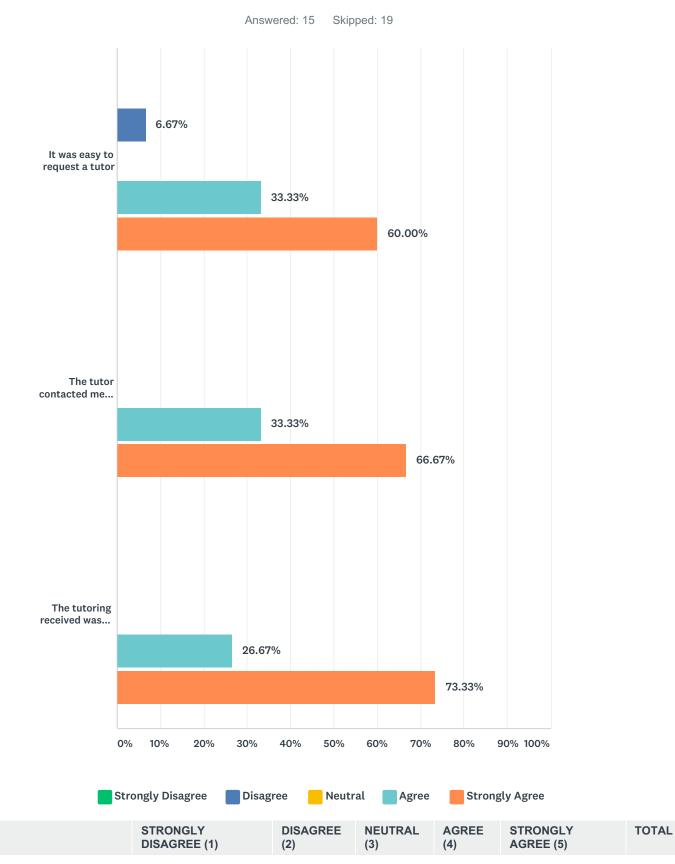
#	RESPONSES	DATE
1	Professional relationship	4/25/2018 10:23 PM
2	Assistance with class registration and always available to answer questions	4/24/2018 6:08 AM
3	Amy was always available and responsive when I was in need of guidance. She made the whole process much easier than it would have been without her.	4/24/2018 5:52 AM
4	Received guidance in order to stay on track towards completion of my program.	4/23/2018 3:41 PM
5	Very good advice and suggestions to move forward	4/23/2018 11:03 AM
6	Helping to transfer me to another campus when I moved. Two advisors worked together to make that happen seamlessly.	4/23/2018 7:43 AM
7	Clarification for when I didn't understand certain things I needed to do.	4/23/2018 6:19 AM
8	The roadmap given to me when I first started. I was given a clear path to follow from beginning to end.	4/23/2018 5:22 AM
9	Every aspect. I learned a lot in each course.	4/23/2018 5:21 AM
10	Set schedule of classes	4/18/2018 1:12 PM
11	Group chemistry-Cohort	4/18/2018 12:29 PM
12	Personally had a huge health issue amd my advisor helped me through it. Provided options and ideas. Was very helpful and understanding.	4/18/2018 11:28 AM
13	The Schedule of classes to complete the program was easy to understand and follow.	4/18/2018 11:07 AM
14	Meeting with the student adviser in-person was helpful since I am remote.	4/18/2018 10:37 AM
15	Experienced advisers who also studied at Redlands	4/18/2018 10:20 AM
16	They were knowledgeable	4/17/2018 1:02 PM
17	I have a degree	4/16/2018 8:01 AM
18	N/A	4/15/2018 4:38 PM
19	Getting answers to my questions in a timely manner regarding my classes	4/10/2018 9:52 PM
20	Nothing	4/10/2018 3:04 PM
21	Just good information delivered in a timely manner.	4/9/2018 10:11 AM

Q20 Over the course of your program, did you obtain tutoring offered through the University?



ANSWER CHOICES	RESPONSES	
Yes	48.39%	15
No	51.61%	16
TOTAL		31

Q21 Please indicate your extent of agreement with the following statements regarding tutoring

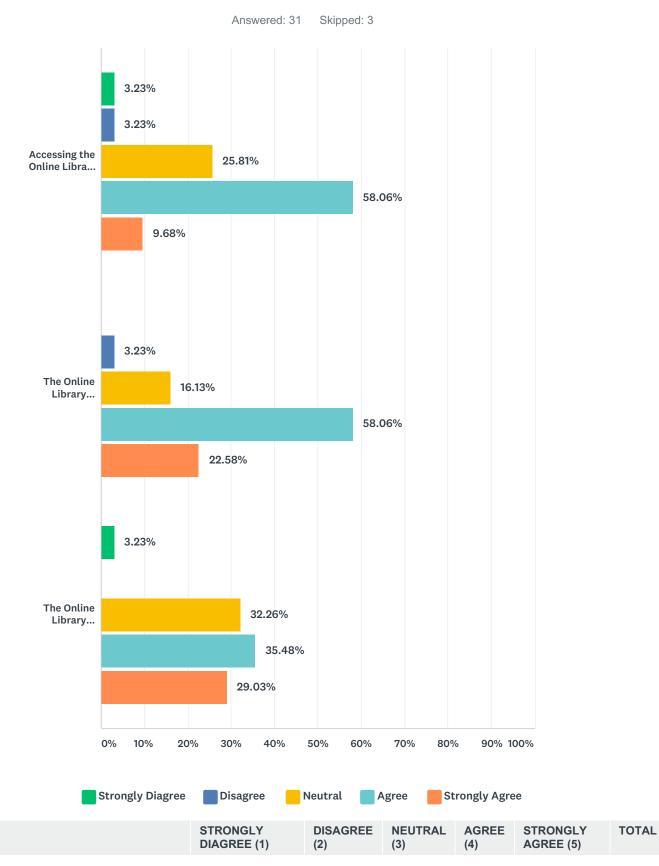


It was easy to request a tutor	0.00% 0	6.67% 1	0.00% 0	33.33% 5	60.00% 9	15
The tutor contacted me in a timely matter	0.00% 0	0.00% 0	0.00% 0	33.33% 5	66.67% 10	15
The tutoring received was effective	0.00% 0	0.00% 0	0.00% 0	26.67% 4	73.33% 11	15

BASIC STATISTICS

	MINIMUM	MAXIMUM	MEDIAN	MEAN	STANDARD DEVIATION
It was easy to request a tutor	2.00	5.00	5.00	4.47	0.81
The tutor contacted me in a timely matter	4.00	5.00	5.00	4.67	0.47
The tutoring received was effective	4.00	5.00	5.00	4.73	0.44

Q22 Please indicate your extent of agreement with the following statements regarding our Online Library Resources

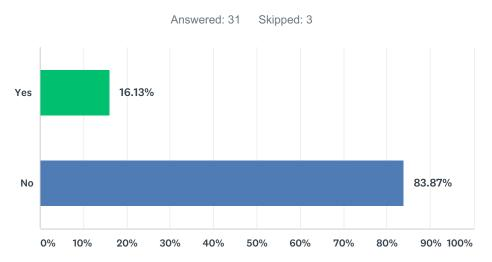


Accessing the Online Library Resources was	3.23%	3.23%	25.81%	58.06%	9.68%	31
easy	1	1	8	18	3	
The Online Library Resources available were	0.00%	3.23%	16.13%	58.06%	22.58%	31
useful	0	1	5	18	7	
The Online Library Resources were important to my academic success	3.23% 1	0.00% 0	32.26% 10	35.48% 11	29.03% 9	31

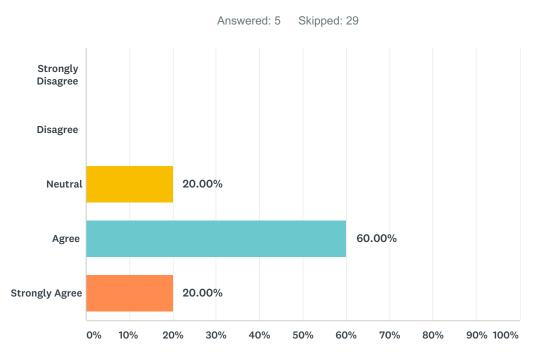
BASIC STATISTICS

	MINIMUM	MAXIMUM	MEDIAN	MEAN	STANDARD DEVIATION	
Accessing the Online Library Resources was easy	1.00	5.00	4.00	3.68		0.82
The Online Library Resources available were useful	2.00	5.00	4.00	4.00		0.72
The Online Library Resources were important to my academic success	1.00	5.00	4.00	3.87		0.94

Q23 Did you participate in the Quantitative (Math) Workshop?



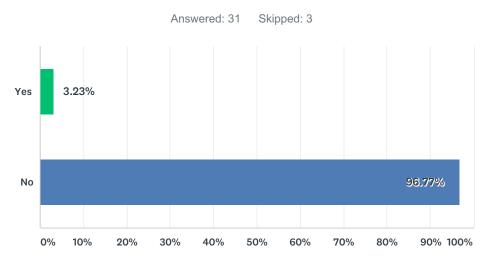
ANSWER CHOICES	RESPONSES	
Yes	16.13%	5
No	83.87%	26
TOTAL		31



Q24 I was satisfied with the Quantitative (Math) Workshop)

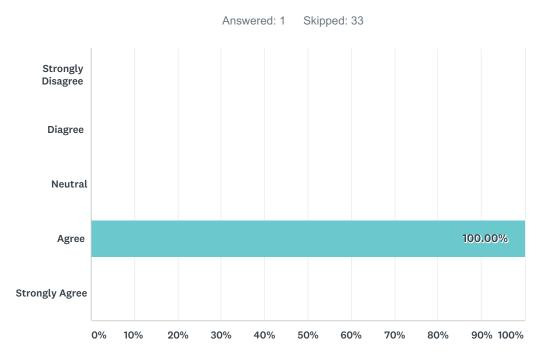
ANSWER CHOICES			RESPONSES		
Strongly Disagree (1)			0.00%		0
Disagree (2)			0.00%		0
Neutral (3)			20.00%		1
Agree (4)			60.00%		3
Strongly Agree (5)			20.00%		1
TOTAL					5
BASIC STATISTICS					
Minimum 3.00	Maximum 5.00	Median 4.00	Mean 4.00	Standard Deviation 0.63	

Q25 Did you participate in the Qualitative (English/Writing) Workshop?



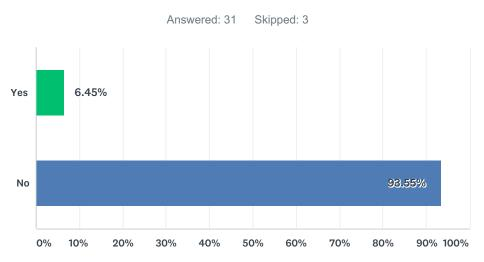
ANSWER CHOICES	RESPONSES	
Yes	3.23%	1
No	96.77%	30
TOTAL		31

Q26 I was satisfied with the Qualitative (English/Writing) Workshop

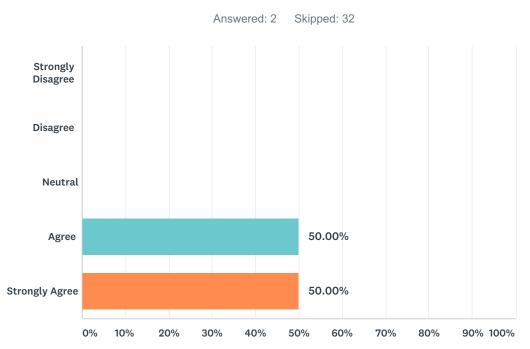


ANSWER CHOICES			RESPONSES		
Strongly Disagree (1)			0.00%		0
Diagree (2)			0.00%		0
Neutral (3)			0.00%		0
Agree (4)			100.00%		1
Strongly Agree (5)			0.00%		0
TOTAL					1
BASIC STATISTICS					
Minimum 4.00	Maximum 4.00	Median 4.00	Mean 4.00	Standard Deviation 0.00	

Q27 Did you participate in the Mentor Program?

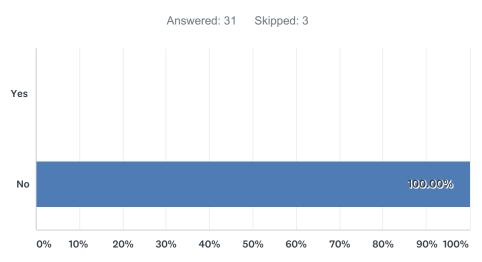


ANSWER CHOICES	RESPONSES	
Yes	6.45%	2
No	93.55%	29
TOTAL		31



Q28 I was satisfied with the Mentor Program

ANSWER CHOICES			RESPONSES		
Strongly Disagree (1)			0.00%		0
Disagree (2)			0.00%		0
Neutral (3)			0.00%		0
Agree (4)			50.00%		1
Strongly Agree (5)			50.00%		1
TOTAL					2
BASIC STATISTICS					
Minimum 4.00	Maximum 5.00	Median 4.50	Mean 4.50	Standard Deviation 0.50	



Q29 Did you use Disability Services?

ANSWER CHOICES	RESPONSES	
Yes	0.00%	0
No	100.00%	31
TOTAL		31

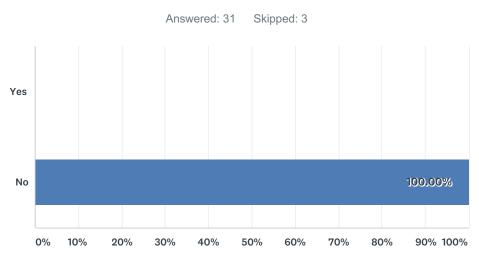
Q30 I was satisfied with Disability Services

Answered: 0 Skipped: 34

▲ No matching responses.

ANSWER CHOICES			RESPONSES		
Strongly Disagree (1)			0.00%		0
Disagree (2)			0.00%		0
Neutral (3)			0.00%		0
Agree (4)			0.00%		0
Strongly Agree (5)			0.00%		0
TOTAL					0
BASIC STATISTICS					
Minimum 0.00	Maximum 0.00	Median 0.00	Mean 0.00	Standard Deviation 0.00	





ANSWER CHOICES	RESPONSES	
Yes	0.00%	0
No	100.00%	31
TOTAL		31

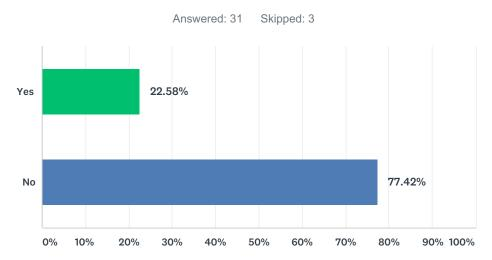
Q32 I was satisfied with my Study Abroad trip

Answered: 0 Skipped: 34

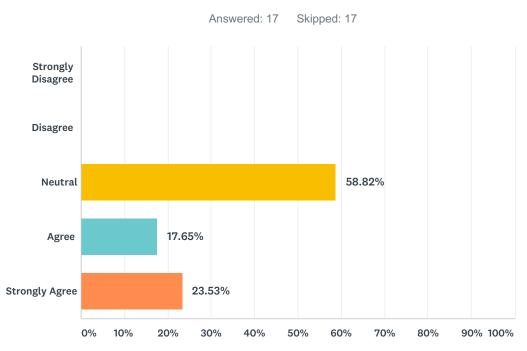
▲ No matching responses.

ANSWER CHOICES			RESPONSES		
Strongly Disagree (1)			0.00%		0
Disagree (2)			0.00%		0
Neutral (3)			0.00%		0
Agree (4)			0.00%		0
Strongly Agree (5)			0.00%		0
TOTAL					0
BASIC STATISTICS					
Minimum 0.00	Maximum 0.00	Median 0.00	Mean 0.00	Standard Deviation 0.00	

Q33 Did you attend any speaking events while at University of Redlands?



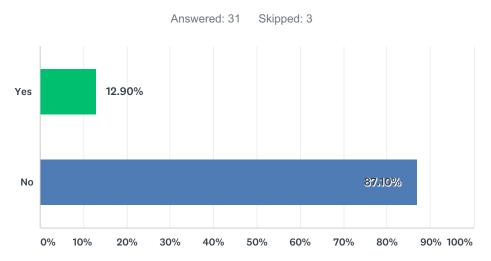
ANSWER CHOICES	RESPONSES	
Yes	22.58%	7
No	77.42%	24
TOTAL		31



Q34 I was satisfied with the speaking events

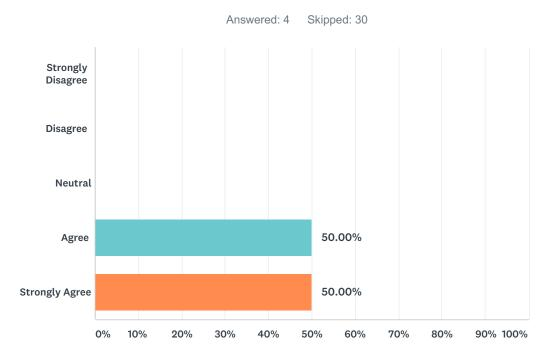
ANSWER CHOICES			RESPONSES		
Strongly Disagree (1)			0.00%		0
Disagree (2)			0.00%		0
Neutral (3)			58.82%		10
Agree (4)			17.65%		3
Strongly Agree (5)			23.53%		4
TOTAL					17
BASIC STATISTICS					
Minimum 3.00	Maximum 5.00	Median 3.00	Mean 3.65	Standard Deviation 0.84	

Q35 Did you use Professional Development (Career Services)



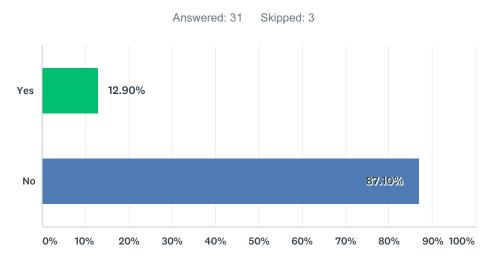
ANSWER CHOICES	RESPONSES	
Yes	12.90%	4
No	87.10%	27
TOTAL		31

Q36 I was satisfied with the Professional Development (Career Services)

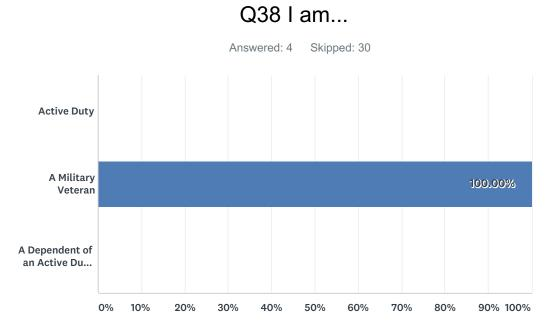


ANSWER CHOICES			RESPONSES		
Strongly Disagree (1)			0.00%		0
Disagree (2)			0.00%		0
Neutral (3)			0.00%		0
Agree (4)			50.00%		2
Strongly Agree (5)			50.00%		2
TOTAL					4
BASIC STATISTICS					
Minimum 4.00	Maximum 5.00	Median 4.50	Mean 4.50	Standard Deviation 0.50	

Q37 Are you currently receiving educational benefits through the military?

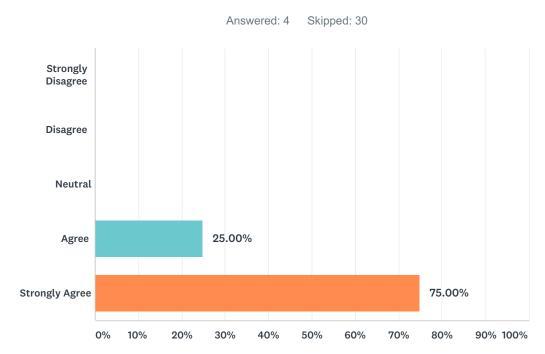


ANSWER CHOICES	RESPONSES	
Yes	12.90%	4
No	87.10%	27
TOTAL		31



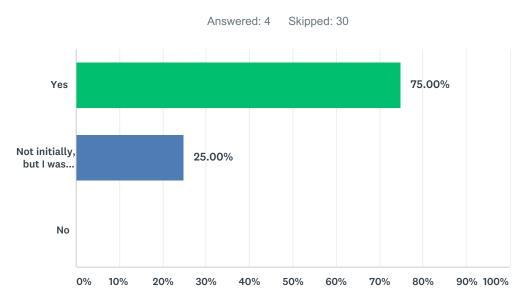
ANSWER CHOICES	RESPONSES	
Active Duty	0.00%	0
A Military Veteran	100.00%	4
A Dependent of an Active Duty or Military Veteran	0.00%	0
TOTAL		4

Q39 I was satisfied with Veteran Services at University of Redlands



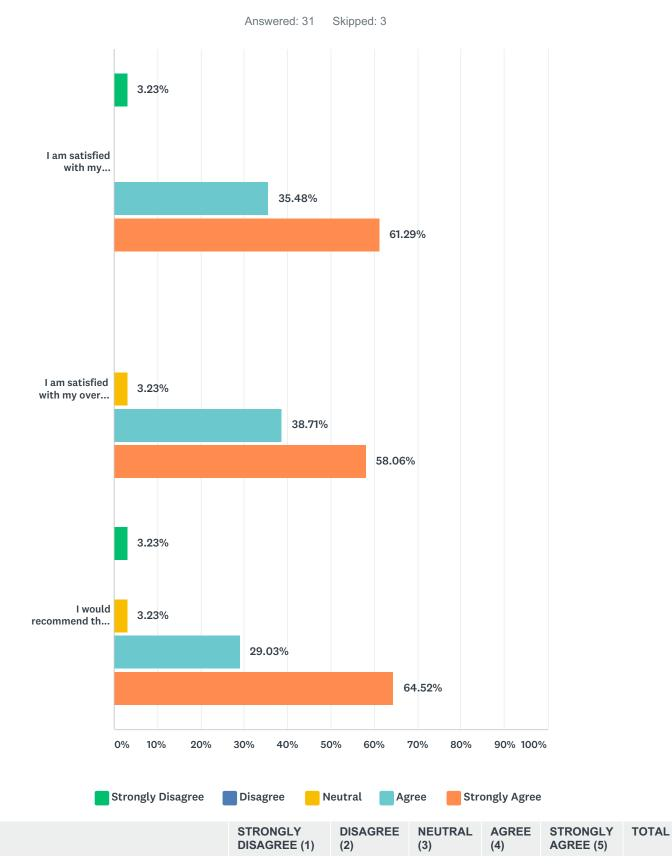
ANSWER CHOICES			RESPONSES		
Strongly Disagree (1)			0.00%		0
Disagree (2)			0.00%		0
Neutral (3)			0.00%		0
Agree (4)			25.00%		1
Strongly Agree (5)			75.00%		3
TOTAL					4
BASIC STATISTICS					
Minimum 4.00	Maximum 5.00	Median 5.00	Mean 4.75	Standard Deviation 0.43	

Q40 When you had questions about your VA benefits, did you know whom to contact?



ANSWER CHOICES	RESPONSES	
Yes	75.00%	3
Not initially, but I was directed to the correct contact	25.00%	1
No	0.00%	0
TOTAL		4

Q41 Please indicate to what extent you agree with the following statement

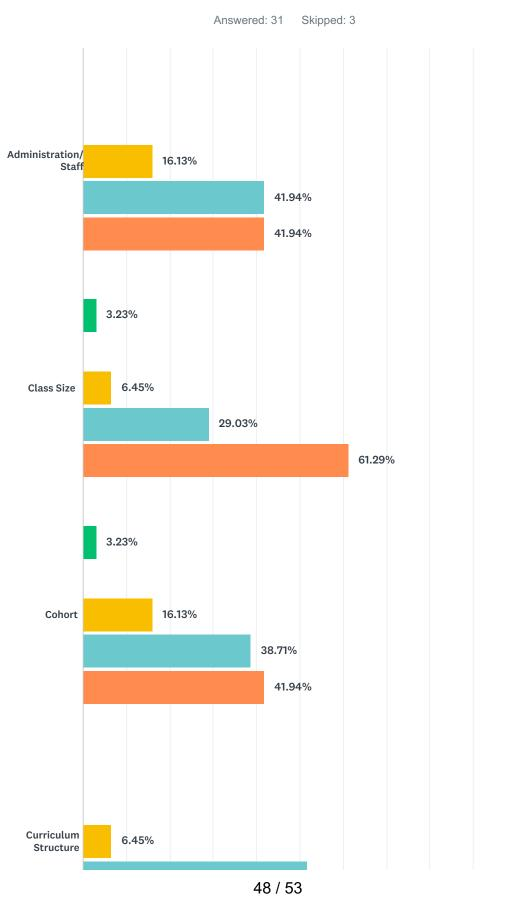


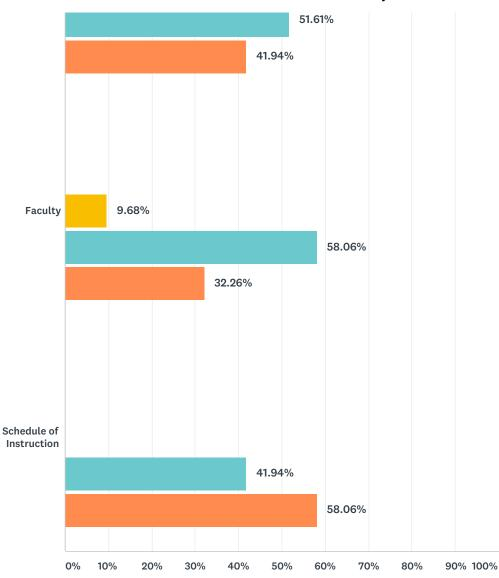
I am satisfied with my decision to attend the	3.23%	0.00%	0.00%	35.48%	61.29%	31
University of Redlands School of Business	1	0	0	11	19	
I am satisfied with my overall experience attending the University of Redlands School of Business	0.00% 0	0.00% 0	3.23% 1	38.71% 12	58.06% 18	31
I would recommend the University of Redlands	3.23%	0.00%	3.23%	29.03%	64.52%	31
School of Business to a friend or acquaintance	1	0	1	9	20	

BASIC STATISTICS

	MINIMUM	MAXIMUM	MEDIAN	MEAN	STANDARD DEVIATION
I am satisfied with my decision to attend the University of Redlands School of Business	1.00	5.00	5.00	4.52	0.80
I am satisfied with my overall experience attending the University of Redlands School of Business	3.00	5.00	5.00	4.55	0.56
I would recommend the University of Redlands School of Business to a friend or acquaintance	1.00	5.00	5.00	4.52	0.84

Q42 The following contributed to my success at the University of Redlands School of Business





Strongly Disagree 🛛 Disagree 🔂 Neutral 📄 Agree

STRONGLY DISAGREE STRONGLY AGREE DISAGREE NEUTRAL AGREE TOTAL (1) (2) (3) (4) (5) Administration/Staff 0.00% 0.00% 16.13% 41.94% 41.94% 0 0 5 13 13 31 Class Size 3.23% 0.00% 6.45% 29.03% 61.29% 1 0 2 9 19 31 Cohort 3.23% 0.00% 16.13% 38.71% 41.94% 31 1 0 5 12 13 **Curriculum Structure** 51.61% 0.00% 0.00% 6.45% 41.94% 2 0 0 16 13 31 0.00% 0.00% 9.68% 58.06% 32.26% Faculty 31 0 0 3 18 10 0.00% Schedule of 0.00% 0.00% 41.94% 58.06% Instruction 0 0 0 13 18 31

Strongly Agree

BASIC STATISTICS						
	MINIMUM	MAXIMUM	MEDIAN	MEAN	STANDARD DEVIATION	
Administration/Staff						
	3.00	5.00	4.00	4.26		0.72
Class Size						
	1.00	5.00	5.00	4.45		0.87
Cohort						
	1.00	5.00	4.00	4.16		0.92
Curriculum Structure						
	3.00	5.00	4.00	4.35		0.60
Faculty						
	3.00	5.00	4.00	4.23		0.61
Schedule of Instruction						
	4.00	5.00	5.00	4.58		0.49

Q43 If you would like to be entered in our drawing, please provide us with the following information. This information will only be used to contact you in the event you win.

Answered: 16 Skipped: 18

ANSWER CHOICES	RESPONSES	
Name	100.00%	16
Company	0.00%	0
Address	0.00%	0
Address 2	0.00%	0
City/Town	0.00%	0
State/Province	0.00%	0
ZIP/Postal Code	0.00%	0
Country	0.00%	0
Email Address	100.00%	16
Phone Number	100.00%	16

#	NAME	DATE
1	Elusive Weiss	4/25/2018 10:25 PM
2	Ashley Conner	4/24/2018 5:53 AM
3	Joyce Ahumada	4/23/2018 3:43 PM
4	Carissa Epperson	4/23/2018 11:05 AM
5	Tyler Holbrook	4/23/2018 8:47 AM
6	Veronica Castaneda	4/23/2018 7:45 AM
7	Vanessa Fraser	4/23/2018 6:40 AM
8	Jeffrey Buckner	4/23/2018 6:21 AM
9	Latasha Millender	4/23/2018 5:24 AM
10	Travis Quon	4/19/2018 2:57 PM
11	Alvin Pirir	4/19/2018 5:24 AM
12	Jesus Lopez	4/18/2018 12:31 PM
13	Irene cornejo	4/18/2018 11:31 AM
14	Ramses Maya	4/18/2018 11:10 AM
15	Alexander flores	4/18/2018 10:27 AM
16	Michael V Villamor	4/18/2018 10:17 AM
#	COMPANY	DATE
	There are no responses.	
#	ADDRESS	DATE
	There are no responses.	

		-
#	ADDRESS 2	DATE
	There are no responses.	
#	CITY/TOWN	DATE
	There are no responses.	
#	STATE/PROVINCE	DATE
	There are no responses.	
#	ZIP/POSTAL CODE	DATE
	There are no responses.	
#	COUNTRY	DATE
	There are no responses.	
#	EMAIL ADDRESS	DATE
1	elusiveweiss@gmail.com	4/25/2018 10:25 PM
2	conner.ashley.n@gmail.com	4/24/2018 5:53 AM
3	jmariahumada@yahoo.com	4/23/2018 3:43 PM
4	carissa.epperson@yahoo.com	4/23/2018 11:05 AM
5	Tyleranne91@gmail.com	4/23/2018 8:47 AM
6	vcastaneda07@gmail.com	4/23/2018 7:45 AM
7	vfraser68@yahoo.com	4/23/2018 6:40 AM
8	jeffbuckner@cox.net	4/23/2018 6:21 AM
9	latashamillender@gmail.com	4/23/2018 5:24 AM
10	travis.quon@live.com	4/19/2018 2:57 PM
11	alvinpirir@yahoo.com	4/19/2018 5:24 AM
12	jesse_e_lopez@hotmail.com	4/18/2018 12:31 PM
13	icirene17@gmail.com	4/18/2018 11:31 AM
14	ramsesmaya@gmail.com	4/18/2018 11:10 AM
15	alexflores2010@gmail.com	4/18/2018 10:27 AM
16	mvillamor2424@gmail.com	4/18/2018 10:17 AM
#	PHONE NUMBER	DATE
1	8584727542	4/25/2018 10:25 PM
2	6233403422	4/24/2018 5:53 AM
3	6268062221	4/23/2018 3:43 PM
4	9517565162	4/23/2018 11:05 AM
5	9096414747	4/23/2018 8:47 AM
6	2138410474	4/23/2018 7:45 AM
7	8584329027	4/23/2018 6:40 AM
8	8583828495	4/23/2018 6:21 AM
9	3105059836	4/23/2018 5:24 AM
10	6264764077	4/19/2018 2:57 PM
11	5626468704	4/19/2018 5:24 AM
12	9518187578	4/18/2018 12:31 PM
13	7607806514	4/18/2018 11:31 AM
		· · · ·

14	9518233330	4/18/2018 11:10 AM
15	6192617429	4/18/2018 10:27 AM
16	6266736549	4/18/2018 10:17 AM