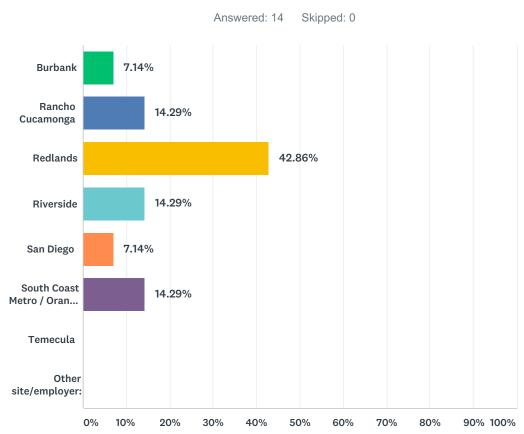


Q1 What degree program did you pursue?

ANSWER CHOICES	RESPONSES	
Bachelor of Science in Business (BSB)	0.00%	0
Bachelor of Arts/Science in Management (BSM/BAM)	100.00%	14
Master of Business Administration (MBA)	0.00%	0
Master of Arts in Management (MAM)	0.00%	0
Master of Science in Information Technology (MSIT)	0.00%	0
TOTAL		14

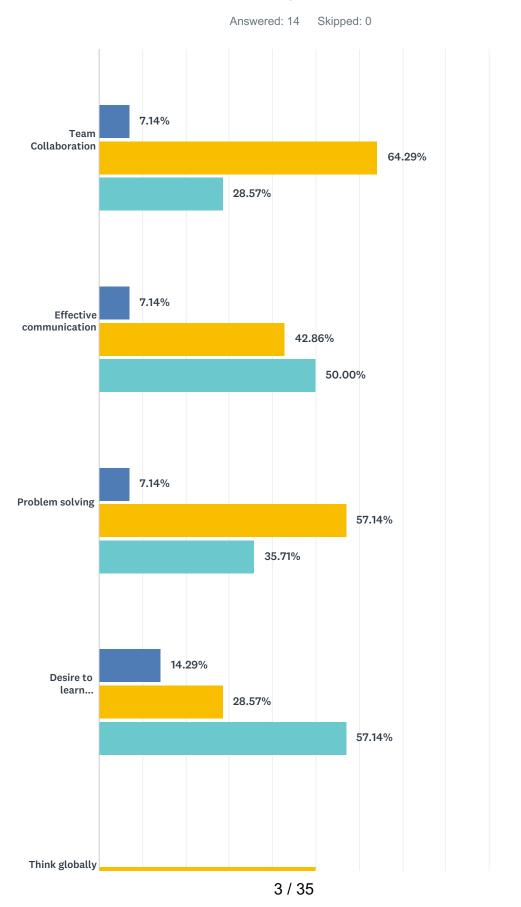


Q2 What campus do you primarily attend?

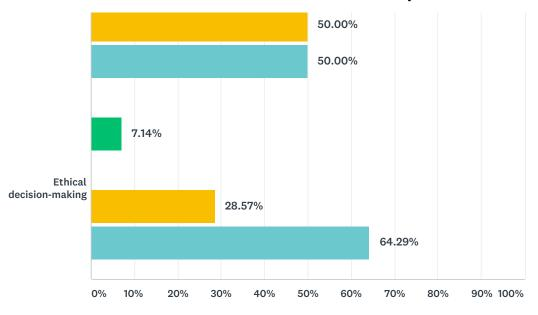
ANSWER CHOICES	RESPONSES	
Burbank	7.14%	1
Rancho Cucamonga	14.29%	2
Redlands	42.86%	6
Riverside	14.29%	2
San Diego	7.14%	1
South Coast Metro / Orange County	14.29%	2
Temecula	0.00%	0
Other site/employer:	0.00%	0
TOTAL		14

#	OTHER SITE/EMPLOYER:	DATE
	There are no responses.	

Q9 My skills have improved in the following areas as a result of my degree



2019 School of Business Graduate Survey



Strongly Disagree

Disagree

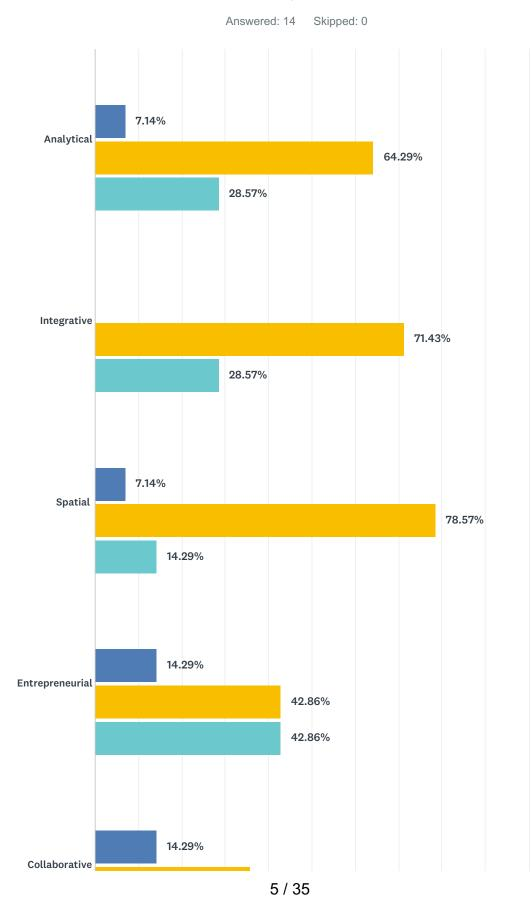
ſ

Strongly Agree

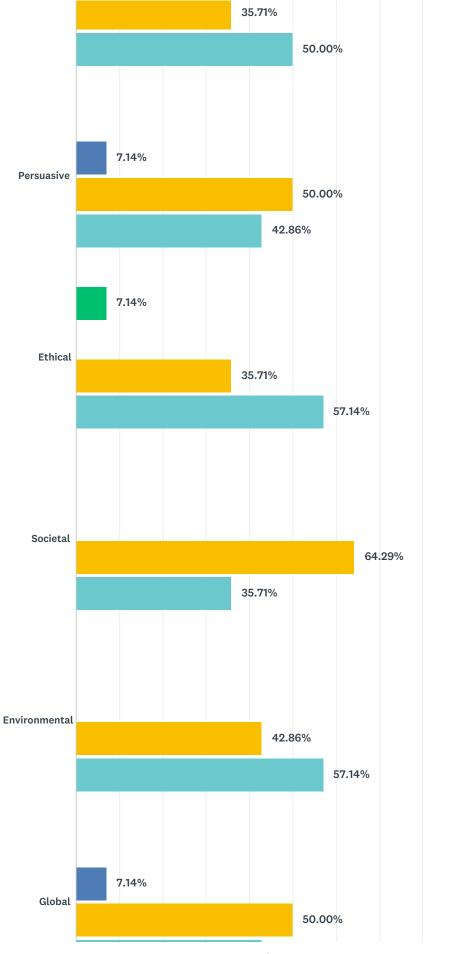
	STRONGLY DISAGREE	DISAGREE	AGREE	STRONGLY AGREE	TOTAL
Team Collaboration	0.00%	7.14%	64.29%	28.57%	
	0	1	9	4	14
Effective communication	0.00%	7.14%	42.86%	50.00%	
	0	1	6	7	14
Problem solving	0.00%	7.14%	57.14%	35.71%	
	0	1	8	5	14
Desire to learn continuously	0.00%	14.29%	28.57%	57.14%	
	0	2	4	8	14
Think globally	0.00%	0.00%	50.00%	50.00%	
	0	0	7	7	14
Ethical decision-making	7.14%	0.00%	28.57%	64.29%	
	1	0	4	9	14

Agree

Q10 As a result of my program, I have improved in the following 21st Century Skills

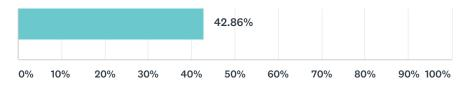


2019 School of Business Graduate Survey



6 / 35

2019 School of Business Graduate Survey



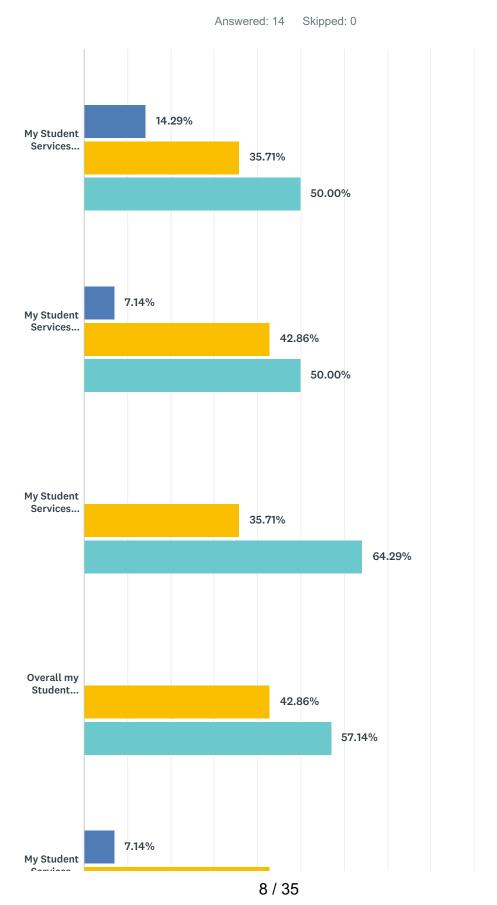
Strongly Disagree Disagree

Agree Str

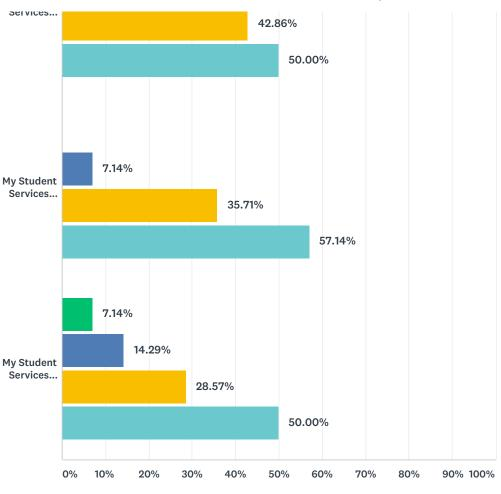
	Strongly	Agree
--	----------	-------

	STRONGLY DISAGREE	DISAGREE	AGREE	STRONGLY AGREE	TOTAL
Analytical	0.00%	7.14%	64.29%	28.57%	
	0	1	9	4	14
Integrative	0.00%	0.00%	71.43%	28.57%	
	0	0	10	4	14
Spatial	0.00%	7.14%	78.57%	14.29%	
	0	1	11	2	14
Entrepreneurial	0.00%	14.29%	42.86%	42.86%	
	0	2	6	6	14
Collaborative	0.00%	14.29%	35.71%	50.00%	
	0	2	5	7	14
Persuasive	0.00%	7.14%	50.00%	42.86%	
	0	1	7	6	14
Ethical	7.14%	0.00%	35.71%	57.14%	
	1	0	5	8	14
Societal	0.00%	0.00%	64.29%	35.71%	
	0	0	9	5	14
Environmental	0.00%	0.00%	42.86%	57.14%	
	0	0	6	8	14
Global	0.00%	7.14%	50.00%	42.86%	
	0	1	7	6	14

Q20 Please indicate your extent of agreement with the following statements



2019 School of Business Graduate Survey



Strongly Disagree Disagree Strongly Agree Agree TOTAL STRONGLY DISAGREE AGREE STRONGLY DISAGREE AGREE My Student Services Manager was responsive 0.00% 14.29% 35.71% 50.00% 0 2 5 14 7 My Student Services Manager provided effective academic 0.00% 7.14% 42.86% 50.00% advising 0 1 6 7 14 My Student Services Manager maintained a professional 0.00% 0.00% 35.71% 64.29% relationship 0 9 14 0 5 Overall my Student Services Manager was supportive of me 0.00% 0.00% 42.86% 57.14% during the program 0 0 6 8 14 My Student Services Manager provided me with personalized 0.00% 7.14% 42.86% 50.00% advising 0 1 6 7 14 My Student Services Manager was knowledgeable and available 0.00% 7.14% 35.71% 57.14% to answer my questions 0 1 5 8 14 My Student Services Manager was instrumental in helping me 7.14% 14.29% 28.57% 50.00% complete my degree 1 2 4 7 14

Q21 Please tell us one or two things the School of Business could do to enhance our academic advising services.

Answered: 10 Skipped: 4

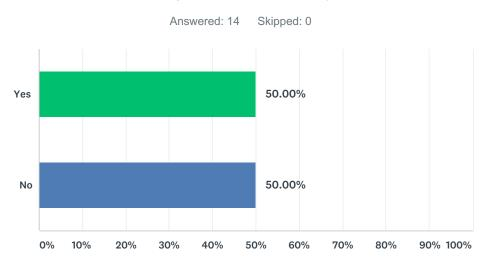
1	Have representatives from the U of R call students directly on occasions. Not wait for students to	5/2/2019 8:47 AM
	have a need and reach out. The program was 18 months, someone could call and just say hi, how are you? Do you need anything?	
2	extended library hours	5/2/2019 8:31 AM
3	I have no suggestions, I was extremely impressed with the help that I received from Nguyen.	4/29/2019 1:54 AM
4	Have the adviser stay with us during our whole program.	4/26/2019 11:57 AM
5	Consistency, my 1st adviser was on leave. The 2nd adviser who took their spot, I did not interact with. Please recommend periodic meetings/updates with student-academic adviser to ensure on the right path and general support for the Business program	4/24/2019 5:27 PM
6	Reach out more. Easier to contact	4/23/2019 7:07 PM
7	During the program my student services manger changed. There was a bit of confusion as to who i was emailing at acertain point.	4/23/2019 6:18 PM
8	Less employee turnover	4/23/2019 10:24 AM
9	It was great	4/23/2019 10:16 AM
10	Be upfront to new students about credits needed!!	4/23/2019 9:56 AM

Q22 What was the most beneficial aspect of your academic advising experience?

Answered: 10 Skipped: 4

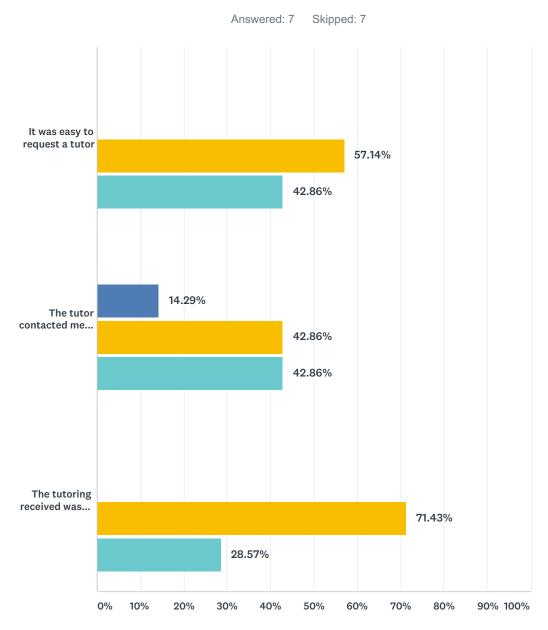
#	RESPONSES	DATE
1	Nguyen was extremely helpful and problem-solving.	5/2/2019 8:47 AM
2	the professor's that read and criticized any written paper	5/2/2019 8:31 AM
3	help with enrollment	4/30/2019 3:35 PM
4	Being able to email whenever I thought of a question.	4/29/2019 1:54 AM
5	Giving me options on finishing my program early.	4/26/2019 11:57 AM
6	Admissions	4/23/2019 7:07 PM
7	Ultimately, if I had question I received a response rather quickly. Sometimes i received a phone call to verify the conversation which was comforting.	4/23/2019 6:18 PM
8	The professors	4/23/2019 10:24 AM
9	Hey were very quick to answer any and all questions	4/23/2019 10:16 AM
10	Tutoring- HR program	4/23/2019 9:56 AM

Q23 Over the course of your program, did you obtain tutoring offered through the University?



ANSWER CHOICES	RESPONSES	
Yes	50.00%	7
No	50.00%	7
TOTAL	14	4

Q24 Please indicate your extent of agreement with the following statements regarding tutoring



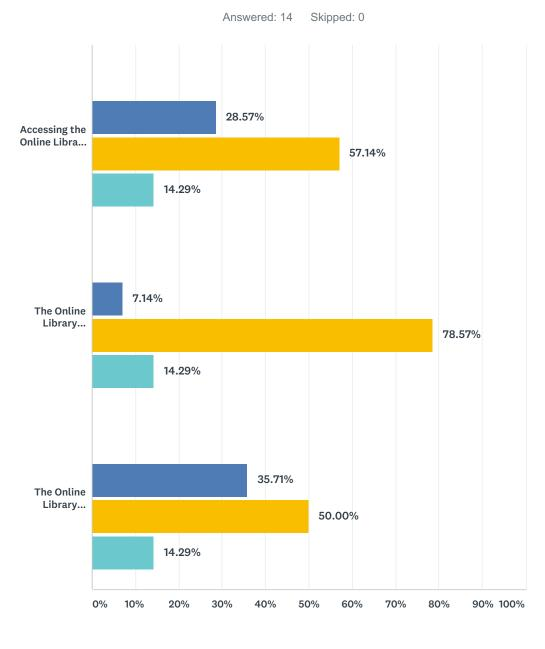
Strongly Disagree

Agree Strongly Agree

	STRONGLY DISAGREE	DISAGREE	AGREE	STRONGLY AGREE	TOTAL
It was easy to request a tutor	0.00% 0	0.00% 0	57.14% 4	42.86% 3	7
The tutor contacted me in a timely matter	0.00% 0	14.29% 1	42.86% 3	42.86% 3	7
The tutoring received was effective	0.00% 0	0.00% 0	71.43% 5	28.57% 2	7

Disagree

Q25 Please indicate your extent of agreement with the following statements regarding our Online Library Resources



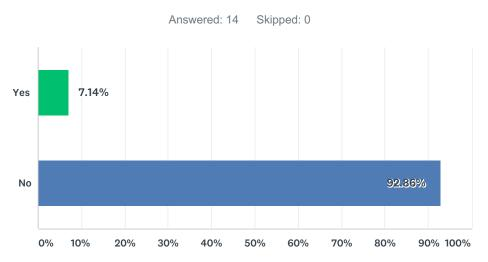
Strongly Diagree 🛛 🗖 Disagree

Strongly Agree

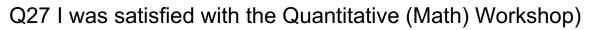
	STRONGLY DIAGREE	DISAGREE	AGREE	STRONGLY AGREE	TOTAL
Accessing the Online Library Resources was easy	0.00% 0	28.57% 4	57.14% 8	14.29% 2	14
The Online Library Resources available were useful	0.00% 0	7.14% 1	78.57% 11	14.29% 2	14
The Online Library Resources were important to my academic success	0.00% 0	35.71% 5	50.00% 7	14.29% 2	14

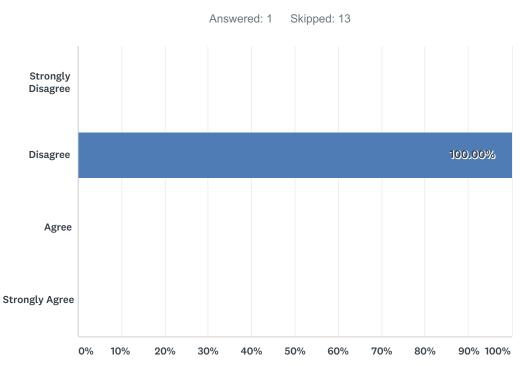
Agree

Q26 Did you participate in the Quantitative (Math) Workshop?



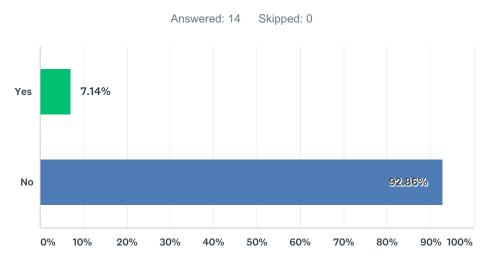
ANSWER CHOICES	RESPONSES	
Yes	7.14%	1
No	92.86%	13
TOTAL		14





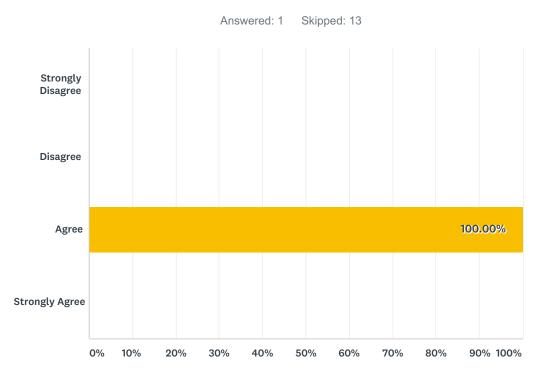
ANSWER CHOICES	RESPONSES	
Strongly Disagree	0.00%	0
Disagree	100.00%	1
Agree	0.00%	0
Strongly Agree	0.00%	0
TOTAL		1

Q28 Did you participate in the Qualitative (English/Writing) Workshop?



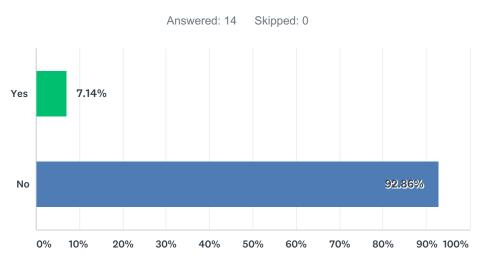
ANSWER CHOICES	RESPONSES	
Yes	7.14%	1
No	92.86%	13
TOTAL		14

Q29 I was satisfied with the Qualitative (English/Writing) Workshop

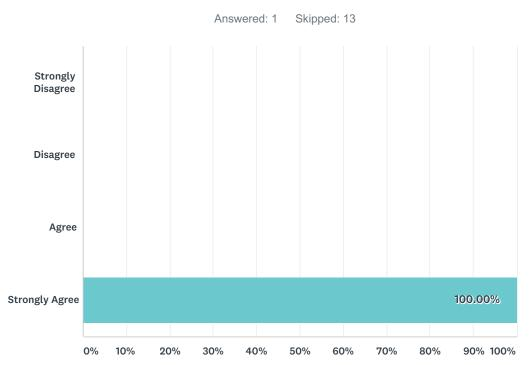


ANSWER CHOICES	RESPONSES	
Strongly Disagree	0.00%	0
Disagree	0.00%	0
Agree	100.00%	1
Strongly Agree	0.00%	0
TOTAL		1

Q30 Did you participate in the Mentor Program?

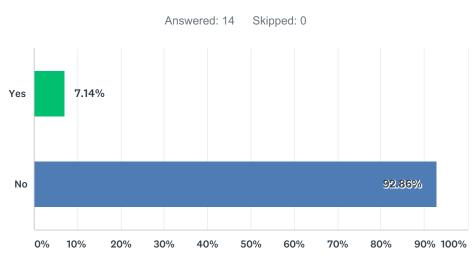


ANSWER CHOICES	RESPONSES	
Yes	7.14%	1
No	92.86%	13
TOTAL		14



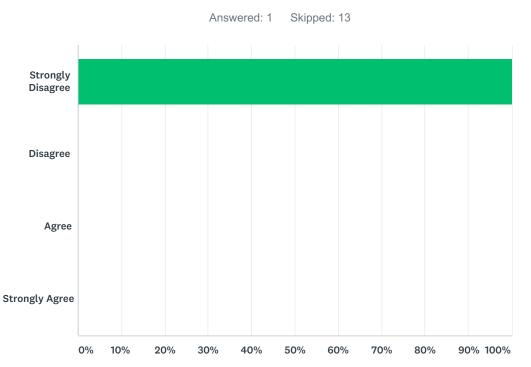
Q31 I was satisfied with the Mentor Program

ANSWER CHOICES	RESPONSES	
Strongly Disagree	0.00%	0
Disagree	0.00%	0
Agree	0.00%	0
Strongly Agree	100.00%	1
TOTAL		1



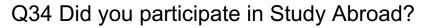
Q32 Did you use Disability Services?

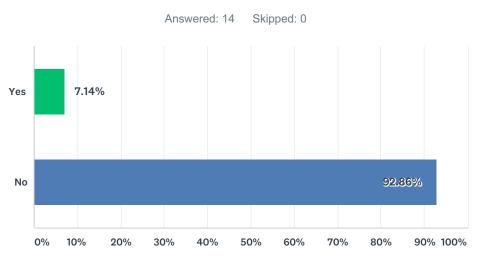
ANSWER CHOICES	RESPONSES	
Yes	7.14%	1
No	92.86%	13
TOTAL		14



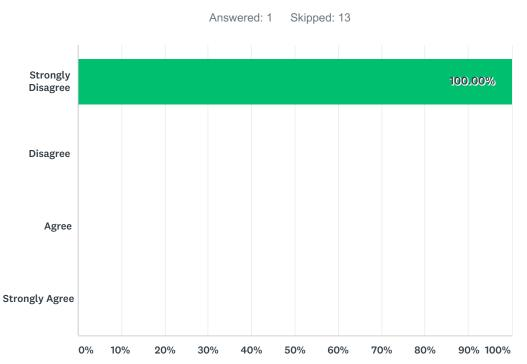
Q33 I was satisfied with Disability Services

ANSWER CHOICES	RESPONSES	
Strongly Disagree	100.00%	1
Disagree	0.00%	0
Agree	0.00%	0
Strongly Agree	0.00%	0
TOTAL		1





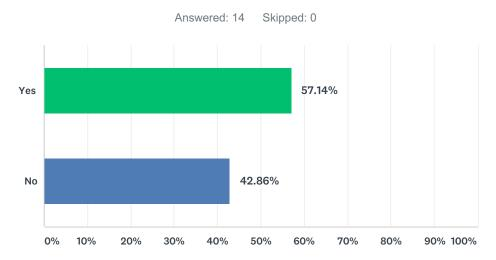
ANSWER CHOICES	RESPONSES	
Yes	7.14%	1
No	92.86%	13
TOTAL		14



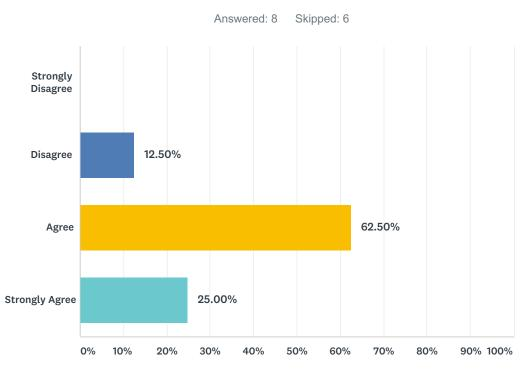
Q35 I was satisfied with my Study Abroad trip

ANSWER CHOICES	RESPONSES	
Strongly Disagree	100.00%	1
Disagree	0.00%	0
Agree	0.00%	0
Strongly Agree	0.00%	0
TOTAL		1

Q36 Did you attend any speaking events while at University of Redlands?



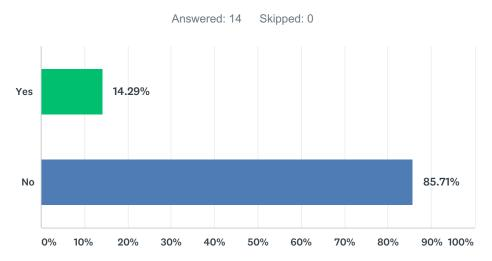
ANSWER CHOICES	RESPONSES	
Yes	57.14%	8
No	42.86%	6
TOTAL		14



Q37 I was satisfied wi	th the speaking events
------------------------	------------------------

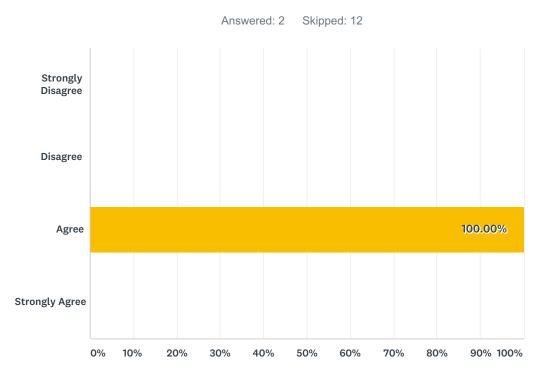
ANSWER CHOICES	RESPONSES	
Strongly Disagree	0.00%	0
Disagree	12.50%	1
Agree	62.50%	5
Strongly Agree	25.00%	2
TOTAL		8

Q38 Did you use Professional Development (Career Services)



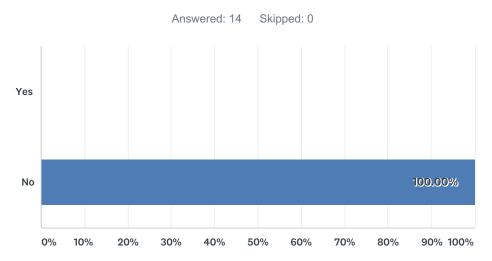
ANSWER CHOICES	RESPONSES	
Yes	14.29%	2
No	85.71%	12
TOTAL		14

Q39 I was satisfied with the Professional Development (Career Services)



ANSWER CHOICES	RESPONSES	
Strongly Disagree	0.00%	0
Disagree	0.00%	0
Agree	100.00%	2
Strongly Agree	0.00%	0
TOTAL		2

Q40 Are you currently receiving educational benefits through the military?



ANSWER CHOICES	RESPONSES	
Yes	0.00%	0
No	100.00%	14
TOTAL		14

2019 School of Business Graduate Survey

Q41 I am...

Answered: 0 Skipped: 14

▲ No matching responses.

ANSWER CHOICES	RESPONSES	
Active Duty	0.00%	0
A Military Veteran	0.00%	0
A Dependent of an Active Duty or Military Veteran	0.00%	0
TOTAL		0

Q42 I was satisfied with Veteran Services at University of Redlands

Answered: 0 Skipped: 14

▲ No matching responses.

ANSWER CHOICES	RESPONSES	
Strongly Disagree	0.00%	0
Disagree	0.00%	0
Agree	0.00%	0
Strongly Agree	0.00%	0
TOTAL		0

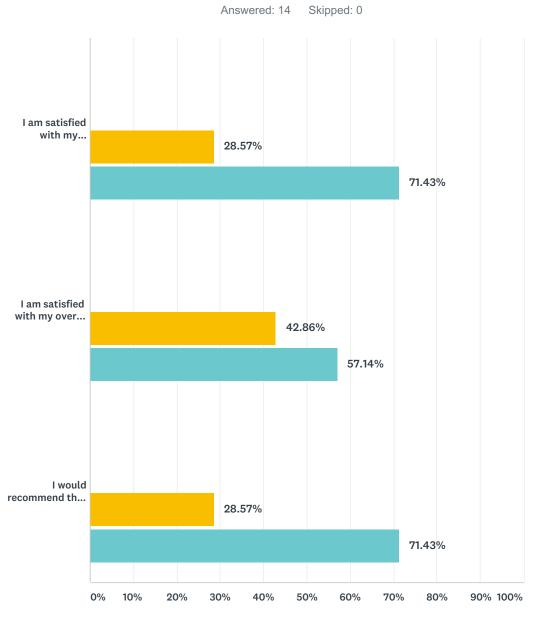
Q43 When you had questions about your VA benefits, did you know whom to contact?

Answered: 0 Skipped: 14

A No matching responses.

ANSWER CHOICES	RESPONSES	
Yes	0.00%	0
Not initially, but I was directed to the correct contact	0.00%	0
No	0.00%	0
TOTAL		0

Q44 Please indicate to what extent you agree with the following statement

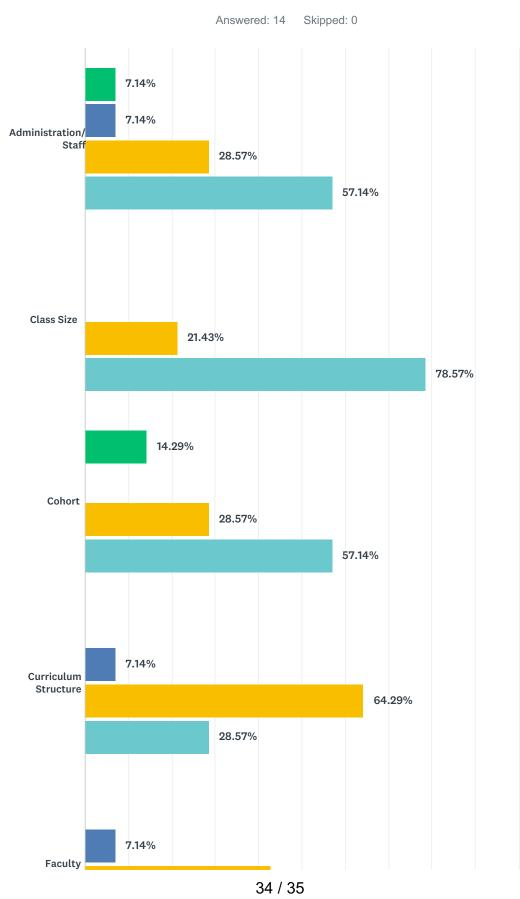


Strongly Disagree 🛛 🗖 Disagree

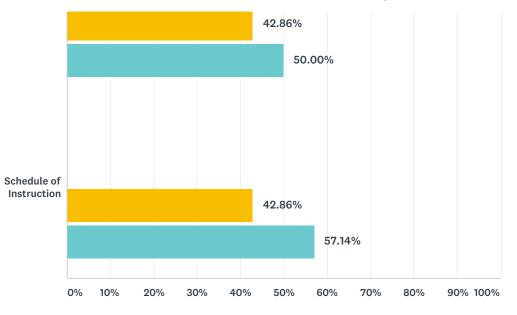
Agree Strongly Agree

	STRONGLY DISAGREE	DISAGREE	AGREE	STRONGLY AGREE	TOTAL
I am satisfied with my decision to attend the University of Redlands School of Business	0.00% 0	0.00% 0	28.57% 4	71.43% 10	14
I am satisfied with my overall experience attending the University of Redlands School of Business	0.00% 0	0.00% 0	42.86% 6	57.14% 8	14
I would recommend the University of Redlands School of Business to a friend or acquaintance	0.00% 0	0.00% 0	28.57% 4	71.43% 10	14

Q45 The following contributed to my success at the University of Redlands School of Business



2019 School of Business Graduate Survey



Strongly Disagree

agree 🛛 🗖 Disagree

Strongly Agree

	STRONGLY DISAGREE	DISAGREE	AGREE	STRONGLY AGREE	TOTAL
Administration/Staff	7.14%	7.14%	28.57%	57.14%	
	1	1	4	8	14
Class Size	0.00%	0.00%	21.43%	78.57%	
	0	0	3	11	14
Cohort	14.29%	0.00%	28.57%	57.14%	
	2	0	4	8	14
Curriculum Structure	0.00%	7.14%	64.29%	28.57%	
	0	1	9	4	14
Faculty	0.00%	7.14%	42.86%	50.00%	
	0	1	6	7	14
Schedule of Instruction	0.00%	0.00%	42.86%	57.14%	
	0	0	6	8	14

Agree